SAVE THESE INSTRUCTIONS


SIMPLE BY DESIGN HEX BUNGEE CHAIR ASSEMBLY INSTRUCTIONS STYLE #: 71SDRSE08

ASSEMBLE ON A FLAT, PROTECTED SURFACE

TO OPEN:

STEP 1

A. PLACE THE CHAIR ON A FLAT, PROTECTED SURFACE AS SHOWN. HOLD THE SEAT WITH ONE HAND, PULL THE FRAME OUTWARD AWAY FROM THE SEAT WITH THE OTHER HAND.



STEP 2

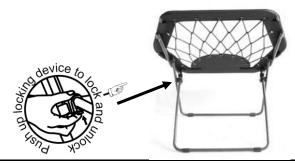
- A. THE CHAIR IS LOCKED WHEN YOU HEAR THE 'CLICK'.
- B. ROTATE CHAIR TO THE UPRIGHT POSITION.
- C. CHAIR IS READY TO USE.



TO CLOSE:


STEP 1

A. PUSH THE SAFETY LOCK TO UNLOCK.



STEP 2

- A. ROTATE THE CHAIR TO POSITION AS SHOWN. PULL THE FRAME TOWARD THE SEAT.
- B. CHAIR IS READY TO MOVE OR STORE.



TO AVOID INJURIES TO FINGERS, USE CARE DURING OPENING AND CLOSING.

WEIGHT LIMIT

225 LBS

CARE AND CLEANING

WIPE CLEAN WITH A SOFT, DRY CLOTH AS NEEDED.

INTENDED FOR INDOOR USE ONLY.

DO NOT STAND OR CLIMB ON CHAIR.